Grades

You may publish grade information of tests and assignments handed out in manaba; grade information may include scores and feedback. You may also register grades of extracurricular activities, practical training, labs or attendance.

Register grades

Register grades of tests and assignments

- 1. Register grades of a test or an assignment from the administration page.
 - * Please refer to "Score and register grades of a test" to register test grades.
 - * Please refer to Evaluate submissions / Register grades to register assignment grades.
- 2 Click Grades tab in the course menu and open Grades Administration page. All grades registered from Tests Administration page and Assignments Administration page are automatically listed in the Grades area.

Register other grades

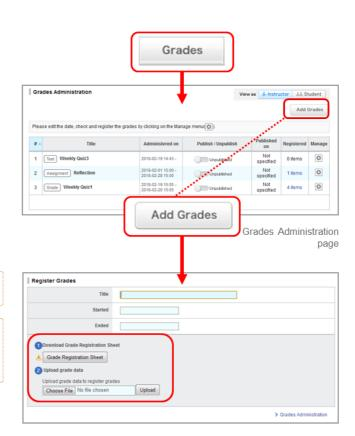
- 1. Click Add Grades from Grades Administration page.
- 2. Enter the title of the grade.
- 3. Enter the start date and end date of the test / assignment. (optional)
- 4. Download Grade Registration Sheet.
- 5. Enter in either "#Score", "#Rating" or "#Comment" on the Grade Registration Sheet.
 - * Steps to fill out the sheet are explained inside this sheet.
- 6. Click **Upload** and upload the Grade Registration Sheet you have filled out.

On this sheet, registration is possible only for the line in which information is entered in one of "#Score", "#Rating" and "#Comment".

If you would like to register a score of 0, please input 0 in "# Score".

If you do not register any grades, you can not publish it.

- Saving the grades does not make it available to your students. You must now publish the grades to let your students know about them.
- Once grade registration is completed, Download registered grades to confirm section will appear. Click Download and check the grade data you uploaded.



Register Grades page

manaba manual

/ Instructor

<u>≞≞</u> Student

Publish grades to students

In order to publish registered grades to students, click in Grades Administration page.

- Should you wish to send a reminder message, click **Publish** and send reminder.
- Use **Student** button to view the list of grades which are published to students.

Check uploaded grade data thoroughly before you publish grades.

Gra	ides Administration		Vie	was 🦾 Instru	actor 11 St	tudent
					Add	Grades
Plea	se edit the date, check and register the	grades by clicking on the Mana	ge menu(()).			
# -	Title	Administered on	Publish / Unpublish	Published on	Registered	Manag
1	Test Weekly Quiz3	2018-02-19 14:43 -	Unpublished	Not specified	0 items	٥
2	Assignment Reflection	2018-02-01 15:00 - 2018-02-28 15:00	Unpublished	Not specified	1 items	٥
3	Grade Weekly Quiz1	2018-02-19 15:05 - 2018-02-20 15:05	Unpublished	Not specified	4 items	٥
		Export All				
/ii~	Instructor	Student	Student so	creen	1	k.
Grad	des			iew as ∫∦-Inst		Student

Instructor screen

In a hoge residues the Sorder Sen () students. Sorder Sorder Sen () students. Similarly, the position graph shows the score entered by the instructor for themselves as if they were students, in order to see how it will display on the Similarly, the position graph shows the score entered by the instructor, as seen by students, (Use this function to review your entry.) Data such as average scores and standard deviations are calculated without including the instructors own score. Title Grade Instructors own score. Reflection Not submitted . Total 1 / Arg 90.0 / Min 90 / Max 90 / Stdev 0.0

Overwrite grades / Download grades

Follow the steps below in order to change scores or comments of a test or assignment.

A : Register grades on the web

- 1. Click 💿 on Grades Administration page and select Submission Status.
- Click the user's name you would like to score and the user's Register Grades page will be opened.
- 3. Click Update once you fill out the necessary fields.
 - To delete all items of registered grades, please click the "Delete Grade" button.

If you want to return only registered "#Score" to "Unscored" not all items, please confirm the next "B : Register grades using an Excel sheet".

B : Register grades using an Excel sheet

You can not use the Excel sheet to delete all items of registered grades.

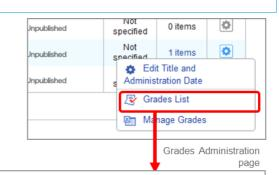
The method of correcting the registered grade is as follows.

- Click is on Grades Administration page and select Manage Grades.
- 2. Upload Grade Registration sheet again from **Upload** and the grade data will be updated with new data.
- Once update is completed, click **Download** and check grade data you uploaded.

On the Grade Registration sheet, overwrite registration is possible only for the line in which information is entered in one of "#Score", "#Rating" and "#Comment". Even if all the items are left blank, the results of registered students will not be deleted.

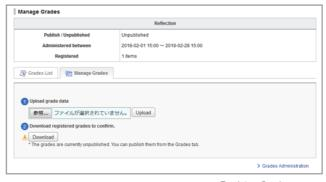
To return the registered "#Score" to "Unscored", make "#Score" cell blank and enter text or numerical values in either "#Rating" or "#Comment" Please register. To register "#Rating" or "#Comment" in addition to "#Score"

already registered, leave "#Score" cell entered Please upload.



		F	leflection			
Publish / Unpublis	shed	Not published				
Administered betw	ween	2018-02-01 15:00 ~ 2018-02-28 15:00 1 items				
Registered						
	nage Grades	tudent's submissi	on status of the assignme	nt > Submission Status		
Grades List 2 Ma e grades edited here are als Name		tudent's submissi Score	on status of the assignme Grader	nt. > Submission Status Submitted on		
e grades edited here are als Name	so reflected to the s					
e grades edited here are als	so reflected to the si StudentID	Score	Grader	Submitted on		
e grades edited here are als Name STSUGARU IAMENOBU	StudentID u201601	Score 4 points	Grader Prof. Baba	Submitted on 2017-08-03 16:12:59		

Grades List page



Register Grades page

Download all grades

Click **Export All Grades** from Grades Administration page. You may download all the grades registered in manaba at the moment.

0

If you check **Include students' rating** column, you can download not only total score but also "rating".

Gra	des Administration	ew as A-Instructor						
					Add	Grades		
Pleas	se edit the date, check and register the	e grades by clicking on the Mana	sge menu().					
# -	Title	Administered on	Publish / Unpublish	Published	Registered	Manage		
1	Test Weekly Quiz3	2018-02-19 14:43 -	Unpublished	Not specified	0 items	¢		
2	Assignment Reflection	2018-02-01 15:00 - 2018-02-28 15:00	Unpublished	Not	1 items	٥		
3	Grade Weekly Quiz1	2018-02-19 15:05 - 2018-02-20 15:05	Unpublished		it Title and stration Date			
			Export All Grades			😰 Grades List		
		ents rating	S raing Manage Grades					
			G	rades A	dminis	strati		
)		ра		
	🚽 Expo	rt All Grade	S					
	去 Ехро	rt All Grade	s					